

### Chairman, ME Research UK

ME Research Group for Education & support

# ME/CFS scientific research: CMO report and beyond

V.A. Spence PhD



Senior Research Fellow (Hon)
Vascular & Inflammatory Diseases
Research Unit
Department of Medicine
University of Dundee



# THE GROUP ON SCIENTIFIC RESEARCH INTO MYALGIC ENCEPHALOMYELITIS (GIBSON PARLIAMENTARY INQUIRY)

"....established to assess the progress of scientific research on M.E., since the publication of the CMO's Working Group Report into CFS/ME in 2002"

In particular the group has been established to:

- increase public understanding of scientific research into ME/CFS
- valuate progress in the development of a full programme of research into ME/CFS
- > identify research and funding requirements in establishing the cause of ME/CFS"



## THE GROUP ON SCIENTIFIC RESEARCH INTO MYALGIC ENCEPHALOMYELITIS

### Part I - Progress since CMO report

> Scientific publications

### Part II - Specific Reasons for lack of progress

- > Case definition
- > Influence of the biopsychosocial model
- Biomedical research is patchy and rarely reproduced!

Part III: How can we move forward?



# THE GROUP ON SCIENTIFIC RESEARCH INTO MYALGIC ENCEPHALOMYELITIS

### Part I - Progress since CMO report

> Scientific publications



# THE GROUP ON SCIENTIFIC RESEARCH INTO MYALGIC ENCEPHALOMYELITIS

MEDLINE publications Jan 2002 - May 2006

- > 783 documents with CFS as primary focus:
  - reviews, letters, editorials, commentaries
  - 55 clinical trials

### > 57 UK quasi-experimental papers

- 36 London Medical Schools
- 6 Dundee
- 4 Glasgow
- 1 Oxford, Whitney, Cardiff, Harefield, Newcastle, Leeds Nottingham, Aberdeen, Bristol, Southampton, Sidcup



# THE GROUP ON SCIENTIFIC RESEARCH INTO MYALGIC ENCEPHALOMYELITIS

MEDLINE publications Jan 2002 - May 2006

783 ....... CFS documents 6231 ...... MS documents 48,110 ..... Diabetes documents

- CFS research is very small scale
- > Few "biomedical" studies
- Lots of hypothesis, often novel but with little data to support them



# THE GROUP ON SCIENTIFIC RESEARCH INTO MYALGIC ENCEPHALOMYELITIS

### Part II - Specific Reasons for lack of progress:

- > Case definition
- > Influence of the biopsychosocial model
- Biomedical research is patchy and generally speaking ignored!



# ME/CFS Biomedical Research: Diagnosis & Case definition?

### ➤ The ME/CFS label:

- ME has become a "lay term" used by patients
- CFS has been adopted by doctors and journals

### ➤ Mis-use of terminology

- by mass media
- patients & doctors



### Dame Kelly Holmes has CFS?



Or an overtraining phenomenon?

### Matthew Stone (age 24)





Matthew is currently bed bound

# THE GROUP ON SCIENTIFIC RESEARCH INTO MYALGIC ENCEPHALOMYELITIS

We have an extraordinary situation regarding ME/CFS – there are no biomedical studies on the most severely affected patients

### Diagnostic criteria (adults) for "CFS-like" illness 1988–2006

1988 US CDC (Holmes et al) CFS
1990 London (Dowsett et al) ME
1990 Australia (Lloyd et al) CFS
1991 Oxford UK (Sharpe et al) CFS
1994 US CDC (Fukuda et al) CFS

2003 Canadian (Expert Consensus Clinical Case Definition)

ME/CFS

# Prior to 1988 Myalgic Encephalomyelitis

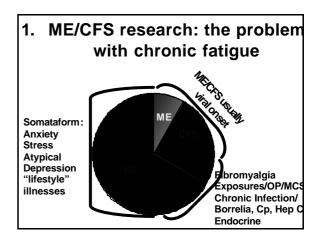
First defined by Acheson, Lancet (1956)

> Occurs in epidemic and sporadic forms

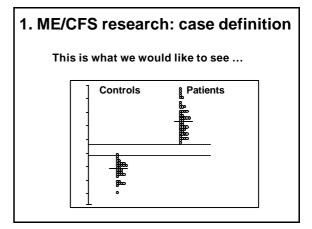
From 1934 - 1990 at least 63 worldwide epidemic outbreaks documented:

- North America 29
- UK 16
- Rest of Europe 11
- Australasia 4
- Africa 2
- Asia 1

Acknowledgement: Dr J.G Parish







# 1. ME/CFS research: case definition This is what we actually see ...... Controls ME/CFS patients patients

# CFS/ME research: diagnosis? Chronic Fatigue Syndrome: The Need for Subtypes Jason L. Neuropsychology Review 2005; 15: 29-58

"This review suggests that there is a need for greater diagnostic clarity and that this might be accomplished by subgroups that integrate multiple variables including genetic, neurological, psychological and biological domains"





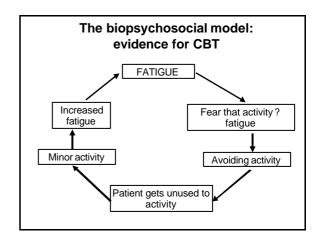


# THE GROUP ON SCIENTIFIC RESEARCH INTO MYALGIC ENCEPHALOMYELITIS

### Part II - Specific Reasons for lack of progress:

- > Case definition
- > Influence of the biopsychosocial model
- Biomedical research is patchy and generally speaking ignored!







## THE GROUP ON SCIENTIFIC RESEARCH INTO MYALGIC ENCEPHALOMYELITIS

### RCT's of CBT for CFS patients to 2006

Study	No	Comparison Group	Sessions	Outcome
Huibers MJ, et al 2004	151*	No treatment	5-7	-ve
Risdale et al, 2001	45	Counseling	6	-ve
Lloyd et al, 1993	90	Attend Clinic placebo	6	-ve
Prins et al, 2001	278	Guided support (social worker)	16	+ve
Deale et al, 1997	60	Relaxation	13	+ve
Sharpe et al, 1996	60	"Medical care" (GP follow-up)	16	+ve
Stulemeijer M et al, 2005	71	Waiting list	10	+ve
Bazelmans E et al, 2005	67	Waiting list	12	+ve (just)

### Patient Evidence regarding CBT and GET

AfME survey, 2,338 member (CMO report appendix 2002)

93%: CBT had no effect

79%: reported that they were in severe pain, much or all of the time

Description

Description

25% ME Group, 437 members (Severely affected analysis report, March 2004) 93% found CBT unhelpful Most so severely ill, unable to attend GP

MRC | Medical Research Council

### **ME/CFS STUDIES**

### **PACE Trial**

PACE (Pacing, Activity, and CBT trial)

COST: £3,101,792

Recorded under the "Mental Health in Primary Care" programme in the National Research Register 2004

### Description

"CBT based on the illness model of fear avoidance...

"GET based on the illness model of deconditioning...

### Outline:

A four arm, single blind, randomised controlled trial (600 subjects – OXFORD criteria!!!)

MRC | Medical Research Council

### **ME/CFS STUDIES**

### **FINE Trial**

FINE (Fatigue Intervention by Nurses Evaluation) COST: £1,147,000

Recorded under the "Mental Health in Primary Care" programme in the National Research Register 2004

### Description:

"promising new treatment" for ME... designed to increase activity and challenge dysfunctional illness beliefs" (Powell et al, 1999)

### Outline:

Three groups: (a) nurse-led self-help (b) supportive listening (c) GP treatment as usual (360 subjects)



### **ME/CFS STUDIES**

### Funding Record for ME/CFS Projects Jan 2002-May 2006

PACE trial £3,101,792FINE trial £1,147,000

> ? 7 applications funded, ? any Biomedical

# THE GROUP ON SCIENTIFIC RESEARCH INTO MYALGIC ENCEPHALOMYELITIS

The central point... is that, for patients with chronic fatigue syndrome (and there are some 20,000 members of support groups in the UK alone), the biopsychosocial model offers relatively little, yet it dominates the canvas in terms of research funding and exposure in professional journals instead of being a small part of the overall clinical and scientific picture.

Abbot NC, Spence VA. Lancet 2006; 367:1574

### What do other professionals think?

Richard Smith, Editor. BMJ 2002;324:497-498

"Many patients have tried CBT and report that <a href="thinking differently">thinking differently</a> does not make their disease go away ...... Even so, there is a consensus among patients that if resources were allocated towards rigorous biochemical research it would be more likely to produce a helpful insight into the nature of these diseases, which would be preferable in their eyes to promulgating an incontestable but at the least incomplete paradigm as though it were a cure"



# THE GROUP ON SCIENTIFIC RESEARCH INTO MYALGIC ENCEPHALOMYELITIS

### Part II - Specific Reasons for lack of progress:

- > Case definition
- > Influence of the biopsychosocial model
- Biomedical research is patchy and rarely reproduced!



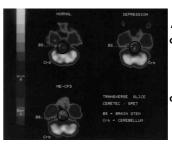
# ME

# THE GROUP ON SCIENTIFIC RESEARCH INTO MYALGIC ENCEPHALOMYELITIS

### **Examples of biomedical research findings**

- > Blood flow to the brain
- > Orthostatic Intolerance
- > Oxidation
- > Inflammation
- Gene studies

### Brain stem perfusion in ME/CFS



"Brainstem perfusion of 43 ME/CFS patients were significantly lower than controls (p <0.0001) and patients with major depression (p<0.005)"

Costa DC. Brainstem perfusion is impaired in ME/CFS. QJM 1995; 88: 767-73

### ORTHOSTATIC INTOLERANCE

The inability to remain standing because of subjective findings (symptoms) or objective findings such as hypotension (signs)



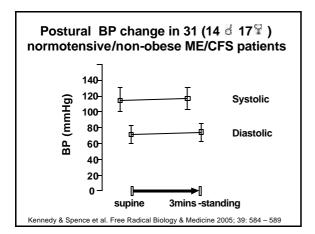


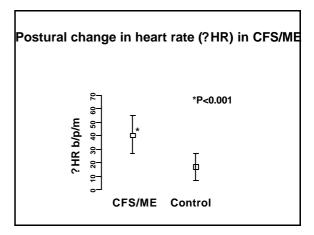
Acknowledgement: Prof J.M. Stewart New York Medical College

# What occurs on ME/CFS is simply cardiovascular de-conditioning?

### www.kcl.ac.uk/cfs/symptoms.html

"With cardiovascular de-conditioning there is a drop in BP when standing - this is termed postural hypotension - the reduced blood flow to the brain causes dizziness and sometimes fainting on standing up"



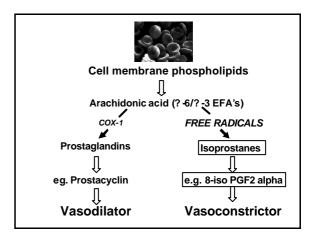


### Orthostatic intolerance in ME/CFS



"There is a reduced cardiac output in severe ME/CFS <u>with BP</u> <u>maintained</u> at the cost of restricted flow, possibly resulting in a low flow circulatory state"

Peckerman et al. Abnormal Impedance Cardiography Predicts Symptom Severity in CFS. Am J Med Sci 2003;326:55-60

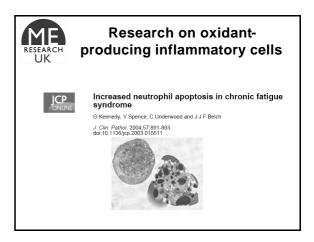




This is the first time that raised levels of the gold standard measure of *in vivo* oxidative stress (isoprostanes) and their association with CFS symptoms have been reported.

# Increasing isoprostane levels are associated with post-exertional myalgia

# Inflammatory cells significant amounts of oxidation products! Oxidants Released O2 H2O2 HOCI NO ONOO NO ONOO NO2 HO 1O2



### **Neutrophil apoptosis in ME/CFS**

NEUTROPHILS	ME/CFS patients	Controls	p <
Normal Viable cells	<b>63 %</b> (56 - 70)	<b>77 %</b> (71 - 81)	0.002
Early apoptotic cells	<b>32 %</b> (26 – 38)	<b>20 %</b> (16 – 25)	0.002

Kennedy et al J Clinical Pathology 2004;57:891-893

Van de Putte EM et al. Is chronic fatigue syndrome a connective tissue disorder? A cross-sectional study in adolescents. Pediatrics. 2005; (Apr)115:415-22

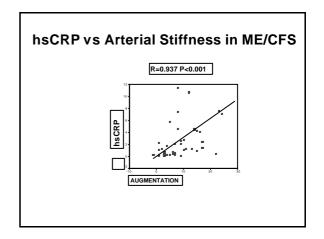
- > No connective tissue abnormality
- ➤ No joint hypermobility
- > Normal collagen metabolism

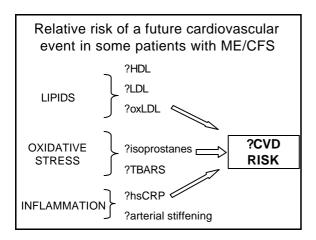
"There is, however, a wholly unexpected finding of stiffer arteries in adolescents with CFS warranting additional investigation"

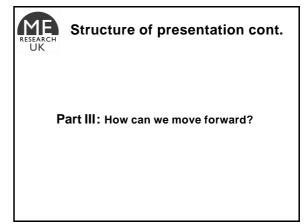
### INDICES of STIFFNESS

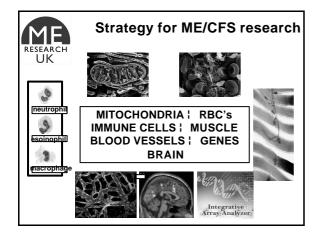
	ME/CFS	Controls	Р
	N=47	N=34	value
Augmentation (mmHg)	9.5 (6.4)	6.6 (6.6)	0.05
Sub-endocardial viability ratio (%)	166 (32)	196 (30)	0.005
Aortic MAP (mmHg)	119 (18)	105 (13)	0.003


ME/CFS patients have significantly increased arterial stiffness.











University



# Current ME Research UK funded biomedical research

Dr. Kishore Bhakoo	MRC Clinical Sciences Centre, Imperial College London	Non-invasive structural and functional neuroimaging in ME/CFS
Dr Julia Newton	School of Clinical Medical Sciences, University of Newcastle	Prevalence of Autonomic Dysfunction in Patients with Myalgic Encephalomyelitis (ME) / Chronic Fatigue Syndrome (CFS).
Dr Lorna Paul	School of Health and Social Care, Glasgow Caledonia University	Evaluation of pain and therapeutic intervention in those with CFS/ME
Dr Les Wood	Department of Physiology, Glasgow Caledonian University	Effects of muscle fatigue on H-reflex excitability in subjects with ME/CFS
Dr John Gow	Dept. of Neurology, Glasgow University	Characterisation of Differential Gene Expression in Patients with CFS/ME



## THE GROUP ON SCIENTIFIC RESEARCH INTO MYALGIC ENCEPHALOMYELITIS

### The Way Forward: Conclusions

- > Doing nothing is not an option
- ➤ Thousands of people remain chronically unwell since the CMO report
- The perception that biopsychosocial models are the answer to ME/CFS should be challenged



THE GROUP ON SCIENTIFIC RESEARCH INTO MYALGIC ENCEPHALOMYELITIS

### The Way Forward: Conclusions

- > Expedite the Biomedical Research Agenda by:
  - Ring-fencing central funds for basic biomedical research
  - Invite "new blood" researchers into the field

Recent gene work is a good example of what can be done IF resources can be found



### **ACKNOWLEDGEMENTS**

G. Kennedy PhD
C. Underwood MB ChB
F. Khan PhD
A. Hill PhD
D. Newton PhD
N.C. Abbot PhD
J.J.F. Belch MD FRCP



Vascular & Inflammatory Diseases
Research Unit
Department of Medicine
University of Dundee



...please help us continue making progress.